

Step #4 - Rich Cocoa

+ sponge on top Espresso Truffle (hair & face)

Step #3 - Toffee Crunch

+ Bamboo Leaves (grass skirt only)

Step #2 - Toffee Crunch

+ Bamboo Leaves (grass skirt only) then stamp off 1x

Step #1 - did not use



Step #4

Step #3

Step #2



Step #4 - Toffee Crunch

+ sponge on top Espresso Truffle (hair & face)

Step #3 - Toffee Crunch stamp off 1x

+ wipe grass skirt clean and then sponge on Cottage Ivy (grass skirt only)

Step #2 - Desert Sand

+ wipe grass skirt clean and then sponge on Cottage Ivy (grass skirt only) then stamp off 1x

Step #1 - Desert Sand stamp off 1x



Step #4

Step #3

Step #2





Step #4 - Rich Cocoa

+ sponge on top Espresso Truffle (hair & face)

Step #3 - Desert Sand

+ Bamboo Leaves (grass skirt only)

Step #2 - Toffee Crunch

+ Bamboo Leaves (grass skirt only) then stamp off 1x

Step #1 - Desert Sand stamp off 1x then sponge Angel Pink (face only)

Step #1 - again (grass skirt only) Pear Tart



Step #4

Step #3

Step #2



Step #4 - Rich Cocoa

Step #3 - Rich Cocoa stamp off 1x

Step #2 - Toffee Crunch stamp off 1x

Step #1 - Desert Sand stamp off 1x



Step #4 - Rich Cocoa

Step #3 - Rich Cocoa stamp off 1x

Step #2 - Toffee Crunch stamp off 1x

Step #1 - Desert Sand stamp off 1x + (grass skirt only): Bamboo Leaves stamp off 1x





Step #3 - Northern Pine

Step #2 - Cottage Ivy

Step #1 - Bamboo Leaves



Step #3 - Olive Grove

Step #2 - Bamboo Leaves


Step #1 - New Sprout



Step #3 - Northern Pine

Step #2 - Olive Grove

Step #1 - Pistachio



Step #3 - Toffee Crunch

Step #2 - Cantaloupe

Step #1 - Dandelion



Step #3 - Toffee Crunch

Step #2 - Cantaloupe

Step #1 - Dandelion + New Sprout stamp off 1x



Step #3 - Rich Cocoa

Step #2 - Peanut Brittle

Step #1 - Dandelion



Step #3 - Olive Grove

Step #2 - Bamboo Leaves

Step #1 - New Sprout



Step #3 - Northern Pine

Step #2 - Olive Grove

Step #1 - Pistachio



Step #3 - Olive Grove

Step #2 - Pistachio

Step #1 - Pistachio stamp off 1x, repeat



Step #3 - Cottage Ivy

Step #2 - Pistachio

Step #1 - Pear Tart 2x's + New Sprout



Step #3 - Northern Pine

Step #2 - Cottage Ivy

Step #1 - Pistachio



Step #3 - Cottage Ivy

Step #2 - Bamboo Leaves

Step #1 - Pear Tart



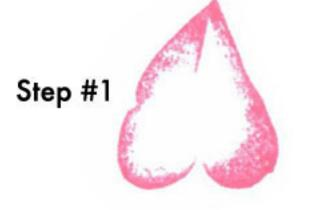


Step # 4 - Elderberry

Step #3 - Grape Jelly

Step #2 - Love Letter

Step #1 - Rose Bud - rock & roll edges



Step # 4 - Elderberry

Step #3 - Grape Jelly

Step #2 - Grape Jelly stamp off 1x

Step #1 - did not use



Step # 4 - Elderberry

Step #3 - Sweet Plum

Step #2 - Love Letter

Step #1 - Dandelion



Step # 4 - Rhubarb Stalk

Step #3 - Lady Bug

Step #2 - Rose Bud


Step #1 - Dandelion



Step #3 - Love Letter

Step #2 - Rose Bud

Step #1 - New Sprout





Step # 4 - Love Letter

Step #3 - Rose Bud

Step #2 - Rose Bud stamp off 1x, repeat

Step #1 - Rose Bud stamp off 1x, before stamping, wipe center clean. - Sponge top of spadix (center) - Dandelion

Step #1



Step # 4 - Gray Flannel

Step #3 - Gray Flannel stamp off 1x, repeat

Step #2 - Gray Flannel stamp off 1x

Step #1 - did not use

option:

Sponge spadix (center) - Cantaloupe



Step # 4 - Grape Jelly

Step #3 - Sweet Plum

Step #2 - Love Letter

Step #1 - did not use

- Sponge spadix (center) - Tangelo

Step # 4 - Rhubarb Stalk



Step # 4 - Gray Flannel stamp off 1x

Step #3 - Gray Flannel stamp off 2x's, repeat

Step #2 - did not use

Step #1 - Moonlight White (Brilliance)

option:

Sponge spadix (center) - New Sprout





Step # 4 - Cantaloupe

Step #3 - Dandelion

Step #2 - Dandelion stamp off 1x, repeat

Step #1 - Dandelion stamp off 1x + Moonlight White (Brilliance)



Step # 4 - Love Letter

Step #3 - Tangelo

Step #2 - Cantaloupe

Step #1 - Cantaloupe stamp off 1x



Step # 4 - Tangelo

Step #3 - Cantaloupe

Step #2 - Angel Pink

Step #1 - Dandelion stamp off 1x



Step # 4 - Lilac Posies

Step #3 - Rhubarb Stalk

Step #2 - Angel Pink

Step #1 - New Sprout sponge around edges only



Step # 4 - Lilac Posies

Step #3 - Rose Bud

Step #2 - Tangelo

Step #1 - Cantaloupe



Step # 4 - Tangelo

Step #3 - Cantaloupe

Step #2 - Dandelion

Step #1 - Dandelion stamp off 1x



Step # 4 - Rhubarb Stalk

Step #3 - Love Letter

Step #2 - Tangelo

Step #1 - Angel Pink + Cantaloupe



Step # 4 - Love Letter

Step #3 - Tangelo

Step #2 - Dandelion

Step #1 - Moonlight White (Brilliance) 2x's



Step # 4 - Love Letter

Step #3 - Lady Bug

Step #2 - Rose Bud

Step #1 - Tangelo





Step # 4 - Lilac Posies

Step #3 - Rose Bud

Step #2 - Lulu Lavender 2x's

Step #1 - Lulu Lavender + Moonlight White (Brilliance)



Step # 4 - Love Letter

Step #3 - Lady Bug 2x's + Love Letter stamp off 1x

Step #2 - Lady Bug

Step #1 - Rose Bud



Step # 4 - Rhubarb Stalk

Step #3 - Rose Bud

Step #2 - Angel Pink 2x's

Step #1 - Angel Pink + Moonlight White (Brilliance)



Step # 4 - Grape Jelly

Step #3 - Sweet Plum

Step #2 - Lilac Posies

Step #1 - Rose Bud



Step # 4 - Rhubarb Stalk

Step #3 - Rose Bud

Step #2 - Angel Pink 2x's

Step #1 - Angel Pink



Step # 4 - Potter's Clay

Step #3 - Tangelo

Step #2 - Cantaloupe

Step #1 - Angel Pink



Step # 4 - Grape Jelly

Step #3 - Sweet Plum

Step #2 - Rhubarb Stalk 2x's

Step #1 - Love Letter



Step # 4 - Rhubarb Stalk

Step #3 - Lilac Posies

Step #2 - Lilac Posies stamp off 1x, repeat

Step #1 - Lilac Posies stamp off 1x



Step # 4 - Grape Jelly

Step #3 - Sweet Plum

Step #2 - Lilac Posies

Step #1 - Lulu Lavender 2x's

