Multi Step™ Rolling Hills - stamped in order from top to bottom All inks used - Memento (unless noted)


Image is smaller than actual stamped image




Step #2 - Bamboo Leaves

Step #3 - Cottage Ivy

Step #4 - Northern Pine





Step #1 - Bamboo Leaves + Pear Tart

Step #2 - Bamboo Leaves

Step #3 - Cottage Ivy

Step #4 - Northern Pine

Step # 3 - (partcial)
VersaMark
+ Red Dragon
Embossing Powder
(by Stampendous)


Step #2 - Cottage Ivy

Step #1 - Bamboo Leaves + Pear Tart

Step #4 - Northern Pine

Step #3 - VersaMark + Irish Spring Embossing Powder (by Sprinkle & Sparkle)





Step #1 - Pear Tart + Pistacho

Step #2 - Bamboo Leaves

Step #3 - Cottage Ivy

Step #4 - Northern Pine



Multi Step™ Rolling Hills - stamped in order from top to bottom All inks used - Memento (unless noted)

Image is smaller than actual stamped image

Step #4 - Toffee Crunch

Step #3 - Rich Cocoa so 1x + Desert Sand

Step #2 - Desert Sand

Step #1 - Toffee Cruncha so 1x





Step #4 - Rich Cocoa

Step #3 - Rich Cocoa

Step #2 - Toffee Crunch

Step #1 - Desert Sand + Pisatchio

Step #4 - Teal Zeal so 1x

Step #3 - Summer Sky

Step #2 - VersaMark + Kaleidascope Embossing Powder (by Stampendous)

Step #1 - did not use





Step #2 - Summer Sky

Step #3 - Silver (by Color Box)

Step #4 - London Fog

Step #3 - VersaMark + Kaleidascope Embossing Powder (by Stampendous)

Step #1 - did not use



Step #3 - London Fog

Step #2 - London Fog so 1x - repeat

Step #4 - London Fog

Step #1 - Frost White (Color Box)
+ VersaMark + Star Dust Embossing Powder
(by Stampendous)

